San Gabriel/Pomona Regional Center

R. Keith Penman, Director

761 Corporate Center Drive, Pomona, CA 91768 Phone: (909) 620-7722 • Fax: (909) 622-5123

Email: kpenman@sgprc,org Website:www.sgprc.org



Spring 2011

Performance Report for San Gabriel/Pomona Regional Center

Every year, the Department of Developmental Services (DDS) contracts with regional centers in California to serve consumers and families. And, every year DDS looks at how well the regional centers are doing. This report will give you information about your regional center.

Last year, at San Gabriel/Pomona Regional Center (SG/PRC) we served about 11,205 consumers. The charts on page 2 tell you about the consumers we serve. You'll also see how well we are doing in meeting our goals and in fulfilling our contract with DDS.

At SG/PRC, we want to improve every year, do better than the state average, and meet or exceed the DDS standard. As you can see in this report, we did well in the following areas where goals were met or exceeded:

Less people living in developmental centers

More children living with families

More adults living in home settings

Less children living in large facilities

Less adults living in large facilities

Passed independent audit

Passed DDS audit

Did not overspend operations budget

Participated in the federal waiver

Audited vendors as required

CDERs (Client Development Evaluation Reports) were updated as required

IPP (Individual Program Plan) requirements met

IFSP (Individualized Family Service Plan) requirements met

Intake/Assessment timelines for clients age 3 or older met

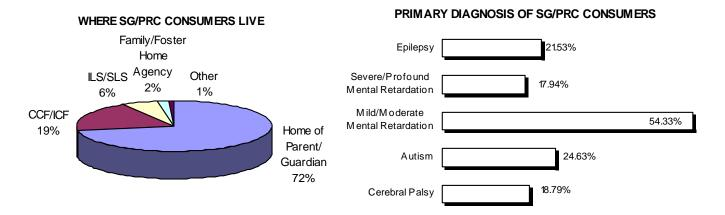
But, we still need to improve our efforts in these areas:
Less people living in developmental centers
More children living with families
More adults living in home settings
Less children living in large facilities
Less adults living in large facilities

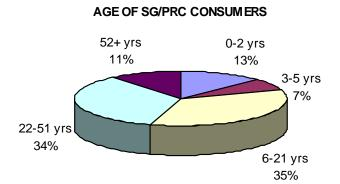
We hope this report helps you learn more about SG/PRC. If you have any questions or comments, please contact Edward Kutik at (909) 868 - 7517 or at ekutik@sgprc,org.

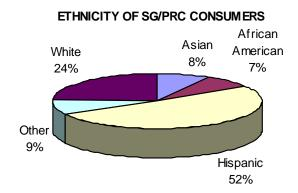
R. Keith Penman
Executive Director, San Gabriel/Pomona Regional Center

Who uses SG/PRC?

These charts tell you about who SG/PRC consumers are and where they live.







How well is SG/PRC performing?

This chart tells you about 5 areas where DDS wants each regional center to keep improving.

The first column tells you how SG/PRC was doing at the beginning of 2010. And, the second column shows how SG/PRC was doing at the end of 2010.

To see how SG/PRC compares to the other regional centers in the state, compare the numbers to the state averages (in the shaded columns).

Regional Center Goals (based on Lanterman Act)	December 2009		December 2010	
	State Average	SG/PRC	State Average	SG/PRC
Less consumers live in developmental centers	0.91%	1.05%	0.83%	1.01%
More children live with families	98.48%	97.24%	98.60%	97.42%
More adults live in home settings*	73.20%	64.43%	73.99%	65.21%
Less children live in large facilities (more than 6 people)	0.13%	0.68%	0.13%	0.61%
Less adults live in large facilities (more than 6 people)	4.10%	11.79%	3.80%	11.14%

^{*} Home settings include: independent living, supported living, Adult Family Home Agency homes, and consumers' family homes.

Did SG/PRC meet DDS standards?

Read below to see how well SG/PRC did in meeting DDS compliance standards:

Areas Measured	Last Period	Current Period
Passes independent audit	Yes	Yes
Passes DDS audit	Yes	Yes
Audits vendors as required	Met	Met
Didn't overspend operations budget	Yes	Yes
Participates in the federal waiver	Yes	Yes
CDERs are updated as required (CDER is the Client Development Evaluation Report with information about the consumer's diagnosis)	NA*	96.10%
Intake/Assessment timelines for consumers age 3 or older met	100.00%	98.65%
IPP (Individual Program Plan) requirements met	99.78%	99.12%
IFSP (Individualized Family Service Plan) requirements met	87.79%	91.01%

^{*}Measure was temporarily suspended during implementation of the Revised CDER.

San Gabriel/Pomona Regional Center (SG/PRC) has a unique history compared to other regional centers in relation to large facilities. This affects the number of minors and adults we serve in facilities serving more than six residents. This also affects the percent of the total clients we serve who reside with their families or in home settings. Almost 50% of SG/PRC clients residing in residential facilities were originally from other regional center areas, and they were placed in our area by other regional centers. In the 1970's, 1980's and early 1990's, SG/PRC had more residential resources than most regional centers. This may have been due to the low cost of property at that time, and the proximity to Lanterman Developmental Center where a number of providers developed facilities for clients who moved from there. Because regional centers transfer cases to the regional center where the client is placed, we have a larger percentage of clients residing in residential facilities than other regional centers. These clients also tend to be older, and that is why SG/PRC has a higher percentage of adults and older adults than other regional centers. Also, the County of Los Angeles, Department of Children and Family Services place a significant number of children with developmental disabilities into facilities in our area. These children then become clients of SG/PRC. The combination of these factors contributes to the unique history of SG/PRC. SG/PRC has worked with a significant number of large residential facilities since 1985 to convert to smaller living arrangements. Recent legislation requires that regional centers will no longer be able to pay for services in large (over 15 bed) community care residential facilities effective July 1, 2012. SG/PRC has been working with several large residential facilities to "downsize" their facilities to 15 beds or less. SG/PRC is also actively involved in planning for the closure of Lanterman Developmental Center. This involves developing services for over 75 individuals.

What about other performance areas?

In the future, we will measure how well we are doing in other areas, including:

- Increasing the number of consumers who work,
- Getting better pay for consumers who work,
- Making sure consumers get medical and dental services, and
- Meeting Intake/Assessment and IFSP timelines for children 0–3.

Want more information?

Contact Edward Kutik at (909) 868 – 7517 or at ekutik@sgprc.org