2021-2022 NCI® Child Family Survey

Family Report

Inland Regional Center





This report tells us:



The services you receive



Satisfaction with the services



Activities in the community

Making Connections – Why is This Important?

Many children with intellectual and developmental disabilities (IDD) who live with their families receive services and supports. In California there are over 90,000 children who receive at least one service (other than case management).

This report summarizes findings from the Child Family Survey (CFS), which is sent to families who have a child (ages 3-17 years old) with a developmental disability who lives in the family's home and receives at least one service. It is important to know if children and their families – like parents or siblings – are getting their needs met. This information can be shared with state officials (like a governor or regional centers) and policy makers. If they know when needs are not being met, they can try to find resources to help. This report gives families a way of letting state officials and policy makers know what is working for them and what is not working.






| Family Involvement in Service Planning | 3 |
|---|----|
| Information about Services and Supports Service Planning | |
| Family Access to Services and Supports | 7 |
| Access to Healthcare Services Access to Needed Services Satisfaction with Services and Supports | |
| Emergency Services and Reporting Abuse and Grievances | 14 |
| Crisis and Emergency Services Complaint Filing | |
| Taking Part in the Community | 17 |
| Going Out | |
| Case Management and Support Staff | 18 |
| Service Coordinator and Support Workers | |
| What is NCI? | 22 |
| Resource Links | |

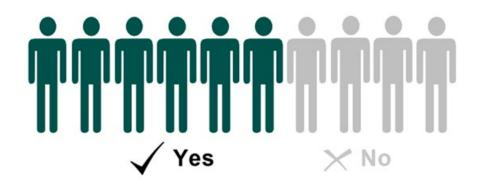
Information about Services and Supports

Services are things the regional center helps organize. It is important that people who help plan services for your child have information to help make choices that are right for your child and your family.





6 out of 10 families said the information they got about services for their child was easy to understand.




Service Planning

People who get services from a regional center have an individual program plan (IPP). The IPP is a list of services your service coordinator helps your family get.



8 out of 10 families said the IPP included all the services and supports their child needed.





7 out of 10 families said all the services listed in their child's IPP were received.






8 out of **10** families said they or someone else in their family (other than their child) helped make the IPP.





1 out of 10 families said their child helped make the IPP.





8 out of 10 families said the information from the regional center was offered in their preferred language.






9 out of **10** families said they received a copy of their child's IPP in their family's preferred language.



Access to Healthcare Services

Healthcare professionals are people like doctors, dentists, counselors and psychologists. It is important for children to be able to see healthcare professionals so they can stay healthy.






8 out of 10 families said primary care doctors understood disability-related needs for their child.





8 out of 10 families said their child could go to the dentist when they needed to.



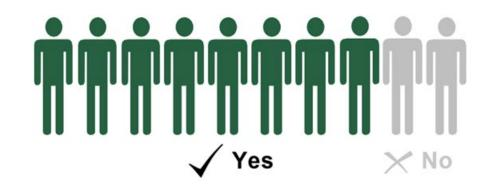


8 out of 10 families said dentists understood disabilityrelated needs for their child.



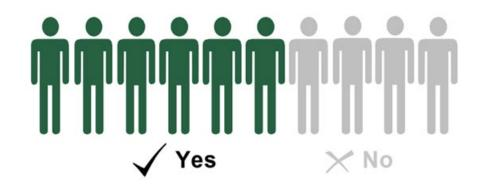


8 out of 10 families said they knew what their child's medications were for if medication was taken.



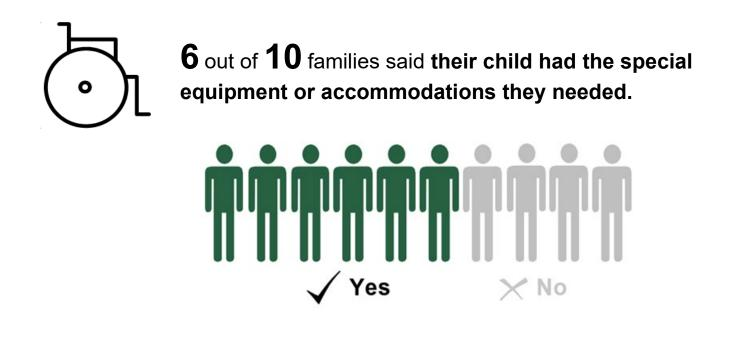


 ${\bf 6}$ out of ${\bf 10}$ families who needed respite services were able to use them.



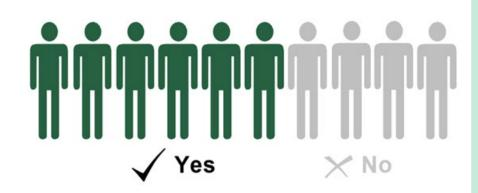
Access to Needed Services

It is important your child gets the different kinds of services and supports they need.





6 out of 10 families got the supports and services they needed.






Satisfaction with Services and Supports

It is important that your family is happy with the services you get.



7 out of 10 families said that overall, they were happy with services and supports.







9 out of **10** families said services and supports have made a positive difference in the lives of their child.






8 out of 10 families said services and supports helped their child live a good life.






10 out of **10** families said there were support workers available who could speak their preferred language.



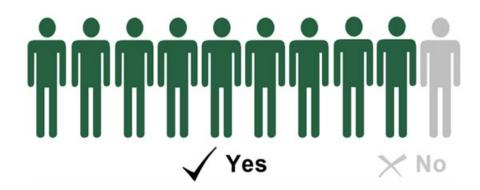


10 out of **10** families said their service coordinator spoke their preferred language.






9 out of **10** families said their service coordinator supported them in a way that was respectful to their culture.




Crisis and Emergency Services

Sometimes emergencies like a medical emergency or natural disaster happen. It is important that your family has the information you need to handle emergencies if they happen.





7 out of 10 families said they felt prepared to handle the needs of their child in an emergency.





Visit the Wellness Toolkit on the DDS website for information and tools related to health and safety.

A https://www.dds.ca. gov/consumers/well ness-toolkit/



4 out of 10 families who asked for crisis or emergency services in the past year got services when needed.






Visit the "Preparing for an Emergency" wellness bulletin at <u>https://www.dds.ca.gov/consumers/wellness-toolkit/self-advocates/</u> for more information.

Complaint Filing

If something bad happens, it is important to know who to talk to.



3 out of **10** families said they know how to file a complaint or grievance about provider agencies or staff.





5 out of 10 families said they knew how to report abuse or neglect.



Going Out

People go out in their community to do many things. Your child may like to go to the movies, concerts, or play sports. When we ask about community, we mean the places close to home where your child and other people go out.



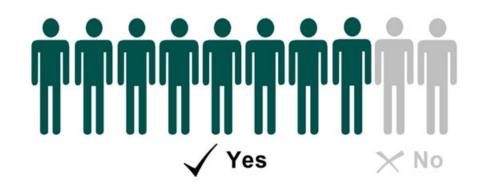
Overall, challenges were not preventing most children from participating in the community.

Service Coordinators and Support Workers

There may be many people who help your child and your family. Service coordinators work closely with your family to help them decide, organize, and get the services you need. Support workers are paid to help you at home, at work, and at your day program.



8 out of **10** families said they were able to contact their service coordinator when they wanted.






8 out of 10 families said the service coordinator respected their family's choices and opinions.





8 out of 10 families said they were able to contact support workers when they wanted.






8 out of 10 families said support workers came and went when they were supposed to.





9 out of **10** families said support workers spoke to them in a way they understood.





8 out of 10 families said support workers had the right information and skills to meet their family's needs.






4 out of 10 families said providers worked together to provide support.





9 out of **10** families said services were delivered in a way that was respectful of the family's culture.



What is NCI?

Each year, National Core Indicators (NCI) asks people with intellectual and developmental disabilities (IDD) and their families how they feel about their lives and the services they get. NCI uses surveys so that the same questions can be asked to people in all NCI states.

Who answered questions to this survey?

Questions for this survey are answered by a person who lives in the same house as a child who is getting services from the regional center. Most of the time, a parent answers these questions. Sometimes a sibling or someone who lives with the person and knows them well answers these questions.

How are data shown in this report?

We use words and images to show the number of yes and no answers we got. Some of our survey questions have more than a yes or no answer. They ask people to pick: "always," "usually," "sometimes," or "seldom/never." For this report, we count all "always" and "usually" answers as a yes. All others we count as no.









View the NCI Interactive Dashboards

https://www.dds.ca.gov/rc/nci/



View Self-Advocate Wellness Bulletins

https://www.dds.ca.gov/consumers/wellnesstoolkit/self-advocates/



Find NCI Regional Center Liaisons

https://www.dds.ca.gov/rc/nci/



Find Regional Center Information

https://www.dds.ca.gov/rc/

Produced by

UCDAVIS Continuing and Professional Education Human Services for the







Have questions or comments? Email us at: ncihelp@dds.ca.gov